

SDS Modular Production and Logistics Management System

Modules | Functions | Advantages



SDS | Modular Production and Logistics Management System

The experience that VMT has gained for 25 years of worldwide tunnel projects has been integrated into the development of this modular production and logistics management system.

With its SDS.Production, SDS.Storage and SDS.TBM modules, the system comprehensively controls, monitors and documents all the major processes within the production and storage of segments and captures their position and installation data in the tunnel. SDS thus guarantees plannable, efficient, transparent handling on site. The system can be adjusted as required so that the customer's specifications and guidelines are followed and implemented in all stages in the process.

SDS is far more than a documentation system – as an integrated solution, it manages and accompanies the life-cycle of the segments from the production stage to the tunnel. In this, SDS ensures compliance with quality and documentation standards combined with optimum use of resources, excludes risks, avoids errors and reduces costs. All areas of the tunnel site are linked to an intelligent, efficient workflow network, thanks to SDS.



Benefits

- Requirement-focused production planning according to the advance of the TBM
- Compliance with defined quality standards and documentation requirements for production and storage
- Traceability and transparency of all segment-related data and information – at any time, at different locations (production hall, production office, crane, outside area, TBM)
- Optimal planning and use of storage capacities
- Attractive human resources savings potential compared with traditional production documentation processes
- Reduction in error potential and therefore error rate in production
- Avoidance of wrong deliveries of segments to the TBM
- Considerable expansion potential of the core system through relevant interfaces

77

"Through SDS, the error rate is zero. Mistakes caused by 'the human factor' are discovered early on through feasibility controls and can be overcome with little effort. A wrong delivery to the TBM, for example, costs a great deal of money because of the need to replace rings and the associated downtimes, and yet it still happens time and again.

At the Koralm Tunnel KAT 2, we have so far not had a single wrong delivery, thanks to using IRIS.tunnel and SDS. The reduction in the number of staff needed over the total term of the project covers the costs of the system completely. In my opinion, the error avoidance and computer-guided logistics delivered by SDS enables the process to run really smoothly on the building site."

Andreas Lange (Segment Production Manager at ARGE Koralm Tunnel KAT 2)



SDS.Production

The SDS.Production module supports production planning and ensures compliance with defined quality and documentation standards. SDS manages both stationary and carousel production.

SDS.Production | Benefits

wrong concrete mix, etc.)

users through all work stages

Reduction in repair, reject and removal costs: through

■ Easier and faster training of new employees: SDS sets

monitoring and direct feedback, SDS can prevent errors

before they happen (wrong reinforcement in the mould,

out defined stages on the hand-held scanner and takes

Time is saved by part-automation of the documentation:

the system creates absolute transparency about the

Facts-based reporting to the client: thanks to evalu-

ations in seconds and complete, seamless site docu-

state of the production process at all times



SDS.Production | Features

For identification, each segment is provided with a barcode label/RFID tag with its own individual dataset, in which information such as the reinforcement used, tools, concrete composition and geometry of the segment etc. are recorded using scanners and interfaces. Alongside this documentation function, every work stage and all the components are specified and monitored by the system \rightarrow production errors are avoided.

Damage caused to a segment can be recorded, photographed and classified in the database using scanners — the delivery of faulty segments is prevented.

At the press of a button, the software can also prepare all sorts of evaluations and reports which can be used by the people responsible as an important basis for discussions and decisions.

Module characteristics

- SDS-Stationary for stationary production
- SDS-Carousel for carousel production

Options

- Temperature sensors for the curing chamber
- Quality control through 3D measurement using the supplementary LIS product
- Synthetic label/RFID tag for long-term identification of segments after installation

Interfaces

- Communication with an ERP system (e.g. SAP)
- Interface to the concrete mixer for part-automation of concrete ordering
- Interface to existing heat sensor technology
- Interface to data management system,
 Herrenknecht.Connected a joint system solution from
 VMT and Herrenknecht



The SDS.Storage module manages and organises storage as well as store-in and store-out processes. Thanks to its modular functions, various production and site storage systems – including partly or fully automated systems – can be supported.



SDS.Storage | Features

Clearly defined storage and stacking rules make incorrect deliveries impossible and save storage space. There is no need for redistribution, which considerably reduces the risk to employees and damage to the segments – and also cuts staffing costs. When the segments are removed from storage, SDS checks compliance with curing times along with freedom from damage and automatically generates the delivery note.

Module characteristics

- Production storage
- + Black box storage: records store-in and store-out of segments plus stocks; generates delivery notes
- + Managed storage: additionally, documents the storage place and specifies stacking orders
- + Automated storage: in addition, determines all storage movements on a system-led basis and provides navigation for the crane operator in line with orders

□ Site storage

+ If the production location is some distance from the site, temporary storage is needed on site. This site storage can generally be managed as a black box storage.

ptions

- Additional storage area to expand storage space
- Crane navigation for gantry cranes

Interfaces

- Interface to an existing crane navigation system
- Interface to data management system,
 Herrenknecht.Connected a joint system solution from
 VMT and Herrenknecht



SDS.TBM | Features

gether in the SDS database promptly.

SDS.TBM

Capturing, documenting and archiving the precise position and installation data of each segment simplifies and speeds up error diagnosis if there is any damage in the tunnel.

The ring order is forwarded from the TBM straight to the crane operator as an instruction to store-out. Finally, the TUnIS interface ensures that both the availability of the various ring types and the current order and delivery status are displayed at the TBM.

Module characteristics

 Number of TBM modules required depends on the number of TBMs

Options

The SDS.TBM module captures the position and installation data during ring con-

orders in the storage can be triggered directly from the TBM. All data come to-

struction in real time. Thanks to the interface with VMT's TUnIS Ring Sequencing,


Offline damage recording for tunnel acceptance

nterfaces

- Interface to the TBM's TUNIS Ring Sequencing
- Interface to data management system,

 Herrenknecht.Connected a joint system solution from


 VMT and Herrenknecht



E_

SDS.TBM | Benefits

- The installation location of any segment can be traced at any time
- Smooth advance of TBM thanks to automatic, error-free segment ordering by the TUnIS Interface
- The interface ensures that design requirements and other conditions that define the ring sequences can be precisely implemented
- No more expensive, time-consuming risks during delivery and installation





SDS.Storage | Benefits

- Less storage space/staff required, plus shorter loading and delivery times through optimised storage rules
- Transparency of storage stocks avoids over-production and costly production restarts
- SDS.Storage ensures availability of segments and thus avoids interruptions in tunnel driving
- Permanent inventory overview cuts inventory costs





product film: sds.vmt-gmbh.de











Termanent inventory over view data inventory of

5

SDS.Onsite

SDS.Onsite is a stand-alone solution for the tunnel construction site. It manages and documents all segment movements and processes during its jobsite acceptance, storage, transport into the tunnel as well as its final installation at the TBM.



Features

With each arriving segment, either the existing barcode is scanned or a new label printed. Each work step is documented using mobile devices. External production data can be handed over to SDS via CSV import. After the final installation, the system provides a lifetime quality record for each individual segment.

Interfaces

- Visualisation of data in data management system,
 Herrenknecht.Connected a joint system solution from
 VMT and Herrenknecht
- Interface to VMT Navigation System for automatic ring ordering corresponding to tunnel alignment

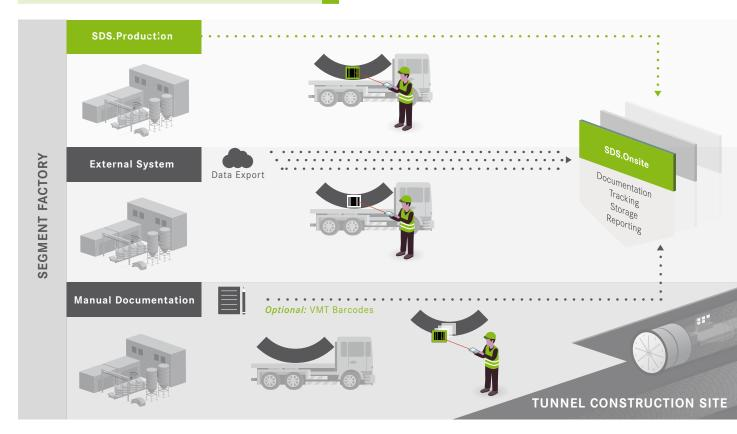
Ultimate Flexibility

SDS.Onsite can be linked to any other segment management system or generate its own barcodes to assure unique identifiability. Therefore, it can be scheduled independently from the precaster at an early stage or together with the TBM.



Benefits

- Integration of available production data from any segment data system
- Full transparency of storage inventory at any time
- Maximum exploitation of storage capacities
- Seamless documentation of damages and damage handling including damage classification and picture function
- Avoidance of wrong deliveries to the TBM (damaged segments or segments not in line with the planned ring design)
- Provision of lifetime quality records for each segment
- Guarantee of conformity with your clients' documentation standards
- Fast and reliable error diagnosis in cases of tunnel damage.



LIS | Laser Tracker Industrial Measurement System

LIS is a supplementary product that supports quality management by SDS. Both moulds and segments can be measured with sub-millimetre precision and their geometry checked (distances, angles and torsion). The integrated reporting system forwards the measurement logs to SDS and provides information as to whether the required tolerances have been observed.







Features

LIS checks the 3D geometry of the segments and moulds directly on site to determine their basic geometry and installation parts. The measurement technology is fast and highly precise, yet extremely easy to handle. Measurements, calculations and an analysis of the results can be carried out within about 20 to 40 minutes. Evaluations can be adapted for specific customers and the results provided in any format required.



Benefits

- Time-saving due to optimised, partially-automated measurement routines and evaluations
- Simple handling (no specialist required)
- Virtual test ring construction saves time, costs, space and personnel

Range of services

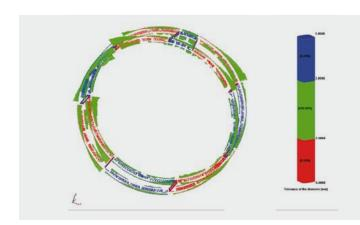
- Purchase or rental with corresponding training
- Measurement service by VMT engineers on site (equipment included)

Options

 Virtual ring construction after segment measurement (replaces physical test and master ring construction)

Interfaces

SDS data server





References

Australia | Sydney

North West Rail Link

Project start May 2014

Tunnel length 2 × 15,000 m

Diameter 6,000 mm

Segments 100,000

Modules SDS-Carousel | SDS.STORAGE.Managed

SDS.Depot | SDS.TBM





"... Not only did the SDS system offer an effective way of removing human errors and human functions from the production and delivery operation, it also met a requirement from the client where certain data needed to be submitted throughout the process..."

Jeremy Glasgow, Project Manager of the Kellyville Precast Facility



Qatar | Doha

Metro Gold Line

Project start January 2015

Tunnel length $6 \times 6,000 \text{ m}$

Diameter 7,000 mm

Segments 154,000

Modules SDS-Stationary | SDS.STORAGE.BlackBox

LIS

Austria | Graz

Koralm Tunnel - KAT 2

Project start September 2012

Tunnel length 17,000 m & 15,000 m

Diameter 9,930 mm

Segments 120,000 incl. base elements

Modules SDS-Carousel | SDS.STORAGE.Automated

SDS.TBM | LIS





"The reduction in the number of staff needed over the total term of the project covers the costs of the system completely."

Andreas Lange, Segment Production Manager at ARGE Koralm Tunnel KAT 2 $\,$



Project	Country	Application	Start
Kühtai HEPP Erweiterung Beleitung Kühtai - Fernau	Austria	Power	2021
Delhi Meerut	India	Railway	2021
Gotthard Straßentunnel 2.Röhre – Pilot Süd	Switzerland	Road	2021
Gigerwald	Switzerland	Dam	2021
Changi Airport New Termninal Connector	Singapore	Railway	2021
ondon High Speed2	UK	Railway	2021
Koralmbahn Gleistragplatten	Austria	Railway	2020
Brisbane Cross River Rail	Australia	Railway	2020
Bangalore Metro Phase 2	India	Metro	2019
Silicon Valley Clean Water	USA	Water	2019
ork Potash Mine	UK	Transport	2019
Dubai Deep Tunnel Water System	UAE	Water	2019
Hinkley Nuclear Power Plant	UK	Water	2018
Suez Canal Road Tunnel	Egypt	Road	2018
Paris Meudon	France	Water	2018
ondon Thames Tideway Central	UK	Water	2018
ondon Thames Tideway East	UK	Water	2018
Kemano T2 Upstream	Canada	Water	2018
Paris Metro Line 15 Sud	France	Metro	2018
Sydney Metro City & Southwest	Australia	Metro	2018
Brenner Base Tunnel Mauls	Italy	Railway	2018
Semmering Base Tunnel	Austria	Railway	2017
Majes-Siguas Irrigation II	Peru	other	2017
NBS Ulm-Wendlingen Albvorlandtunnel	Germany	Railway	2017
Port Said Suez Canal Tunnel	Egypt	Road	2017
Galleria Santa Lucia / Barberino	Italy	Road	2016
Doha Metro Green Line Slab Track	Qatar	Metro	2016
smailia Suez Canal Tunnels	Egypt	Road	2016
Saint Martin la Porte	France	Railway	2015
Prutz Gemeinschaftskraftwerk Inn - GKI	Austria	Power	2015
Riyadh Metro Line	Saudi Arabia	Metro	2015
Doha Metro Gold Line	Qatar	Metro	2014
NBS Wendlingen-Ulm, Albaufstieg (Boßler)	Germany	Railway	2014



VMT | Your partner in tunnel building



Navigation and supplementary systems Large Diameter Tunnelling



Navigation systems Microtunnelling



Deformation monitoring system



Modular production and logistics management system



Process data management



Industrial measurement solutions

VMT with its measurement systems and services has been a leading provider in tunnelling and industrial measurement for more than 25 years. About 2,400 successful projects document the capability and innovation of the VMT product portfolio in the areas of navigation technology, production and logistics management, deformation and process monitoring, and data management.

VMT considers itself as competent, reliable partner for customers and contracting company in each phase of a project.

The personal advice, the active support and the full commitment of all VMT employees – whether on-site project engineer or IT developer in the office – have top priority in the company philosophy and are proven every day.

Locations on 4 continents guarantee short paths, local support and independence from national borders and time zones.

VMT India | t +91 987 129 22 00 | info@vmt-india.com

VMT Spain | t +34 91 359 8008 | info@vmt-spain.com

